Yale Campus Health



User Guide: Log in to Health On Track

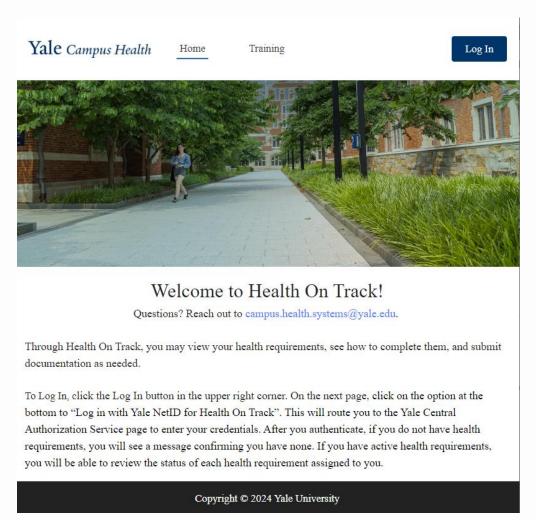


Health On Track is Yale's portal for managing and fulfilling health requirements.

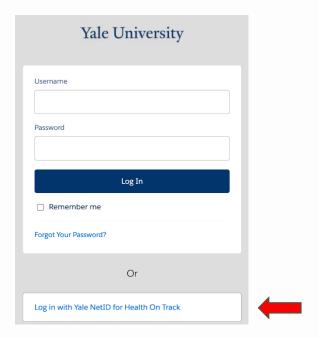
Only individuals or those who supervise individuals with health requirements for employment or research purposes will be able to log in. If you cannot log in with your Yale NetID, you do not have any health requirements at this time.

Log in instructions:

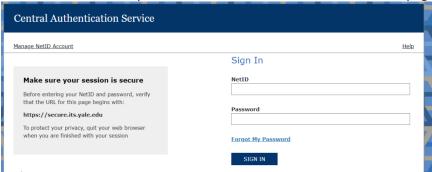
- 1. To access Health On Track, go to https://healthontrack.yale.edu/s/
- 2. From the home page, click the Log In button in the upper right corner. If you were already authenticated in CAS, you may go directly to the login screen in the next step.



3. On the Log In page, click on the option at the bottom to "Log in with Yale NetID for Health On Track."



4. This will route you to the Yale Central Authorization Service page to enter your credentials.

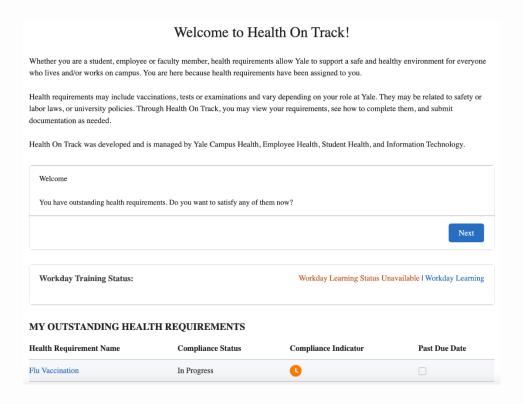


If you have ONE OR MORE health requirements:

Once logged in, you will be routed to the portal Home page with:

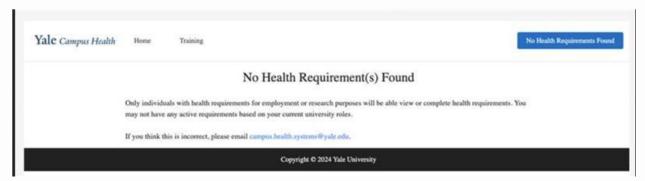
- 1. A welcome message
- 2. Prompt if you have outstanding health requirements to complete.
- 3. A Status message for Workday Learning
- 4. A table listing your outstanding requirements and their statuses.





If you DO NOT have any health requirements:

If you do not have any health requirements, after you successful authenticate with your NetID you will receive a notice "No health requirements found" Only people with active health requirements or who supervise people with health requirements will be able to log in.



If you believe you have health requirements but receive this single message anyway, please contact the support team to confirm: campus.health.systems@yale.edu

Questions about this software?

Contact:

Yale Campus Health, Health on Track Team

campus.health.systems@yale.edu

Yale Campus Health